

Statement™ Foot ledge K-26306

Features

- Shaving ledge/footrest for added comfort.
- 5" x 11¾" x 3¼" (127 x 300 x 83 mm) angled half-moon ledge with rim.
- Coordinates with other products in the Statement collection.
- Lightly textured surface prevents foot slipping.

Material

- Plastic construction.
- Premium metal bracket and trim.

Installation

- Installation hardware included.
- Wall-mount shower only installation.



Codes/Standards

None Applicable

KOHLER[®] Faucet Lifetime Limited Warranty

See website for detailed warranty information.

Available Colors/Finishes

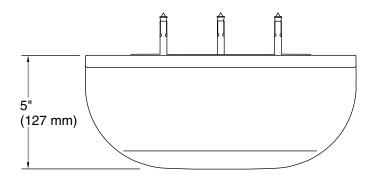
Color tiles intended for reference only.

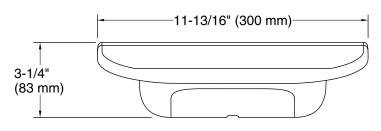


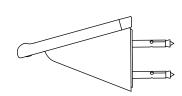




Statement™ Foot ledge K-26306







Technical Information

All product dimensions are nominal. Material: Plastic, Zinc, Stainless Steel

